# **KPING** Coal Price and FX consensus forecasts

March/April 2017

## Overview

This bulletin provides a summary of coal price forecasts (hard coking coal, PCI, semi-soft coking coal and Newcastle benchmark thermal coal) and AUD:USD exchange rate forecasts as at March/April 2017. These have been sourced from various research databases and broker reports (the Contributors), presented on a 31 December year end basis. Where available, we have included the Contributors' long-term price forecasts. We have also included the average and median forecasts presented in our previous bulletin (December 2016/January 2017).

All coal price forecasts, other than long term, are presented in nominal USD per metric tonne, free on board terms. The long term prices are in real current (2017) USD per metric tonne, free on board terms. Where applicable, we have made the following adjustments to certain coal price forecasts:

- Where Contributors have expressed coal price forecasts in real terms over the explicit forecast period, we have converted into nominal terms using a high level inflation assumption of 2.5 percent per annum.
- Where long term coal price forecasts have been expressed in nominal terms, we have converted into real current (2017) terms using a high level inflation assumption of 2.5 percent per annum.
- Where coal prices have been expressed in Australian Fiscal Year (1 July to 30 June) terms (FY) we have adjusted the forecast prices to be consistent with calendar year terms (CY), by adding 50 percent of the current FY forecast (1 July to 31 December) and 50 percent of the prior year's FY forecast (1 January to 30 June).
- Where coal prices have been expressed in Japanese Fiscal Year (1 April to 31 March) terms (JFY) we have adjusted the forecast prices to be consistent with CY terms, by adding 75 percent of the current JFY forecast (1 April to 31 December) and 25 percent of the prior year's JFY forecast (1 January to 31 March).

With regards to Newcastle benchmark thermal coal, we note that some of the Contributors forecast spot prices while some forecast contract prices. We have not distinguished between these in the bulletin.

The names of the Contributors have not been provided, and have been presented as "Contributor [Number]". We note that not all Contributors have provided AUD:USD rate forecasts or coal price forecasts for each forecast year, and not all Contributors have provided forecasts for each coal type.

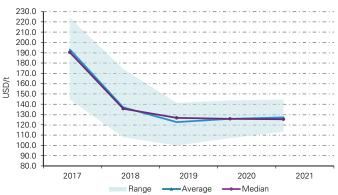
The forecast data presented in this report represents an unbiased summary of commodity price and exchange rate forecasts, based on the views of individual economic commentators and broking houses. It is not necessarily reflective of either KPMG's views on coal price or exchange rate forecasts, or our preferred approach in determining forecast coal prices and forecast exchange rates.

This analysis is provided to you on an information only basis and if you wish to rely on this analysis or any part thereof you do so entirely at your own risk.

This bulletin makes reference to 'KPMG Analysis'. This indicates only that we have (where specified) undertaken certain analytical activities on the underlying data to arrive at the information presented.

#### Hard coking coal price forecasts

The hard coking coal price forecasts are summarised below:

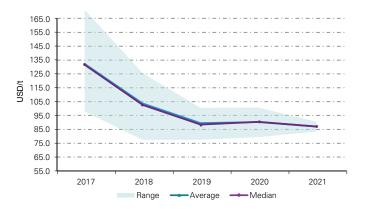


#### Hard coking coal (USD/t Nominal)

| Year ended<br>31 December         | Reporting<br>date | 2017  | 2018  | 2019  | 2020  | 2021  | LT<br>(2017) |  |
|-----------------------------------|-------------------|-------|-------|-------|-------|-------|--------------|--|
| Contributor 1                     | 20-Apr-17         | 203.0 | 113.0 | 105.0 | 105.0 | n/a   | n/a          |  |
| Contributor 3                     | 13-Apr-17         | 189.0 | 125.0 | 120.0 | n/a   | n/a   | 110.0        |  |
| Contributor 4                     | 13-Apr-17         | 184.0 | 116.0 | 103.0 | 111.0 | 117.0 | 104.8        |  |
| Contributor 5                     | 13-Apr-17         | 191.3 | 108.8 | n/a   | n/a   | n/a   | n/a          |  |
| Contributor 6                     | 12-Apr-17         | 209.0 | 130.0 | 120.0 | 110.0 | n/a   | 120.0        |  |
| Contributor 8                     | 11-Apr-17         | 200.0 | 120.0 | 105.0 | 119.0 | 120.0 | 106.9        |  |
| Contributor 9                     | 10-Apr-17         | 188.0 | 128.0 | 130.0 | 135.0 | 140.0 | 115.0        |  |
| Contributor 10                    | 10-Apr-17         | 208.8 | 150.0 | 120.0 | 120.0 | n/a   | 120.0        |  |
| Contributor 11                    | 10-Apr-17         | 191.0 | 130.0 | 130.0 | n/a   | n/a   | 121.5        |  |
| Contributor 12                    | 10-Apr-17         | 229.0 | 138.0 | 90.0  | n/a   | n/a   | 90.0         |  |
| Contributor 13                    | 10-Apr-17         | 186.0 | 123.0 | 115.0 | n/a   | n/a   | n/a          |  |
| Contributor 14                    | 7-Apr-17          | 227.5 | 150.5 | 131.1 | 133.7 | n/a   | n/a          |  |
| Contributor 15                    | 7-Apr-17          | 180.0 | 99.0  | 95.0  | 98.0  | 105.0 | 114.0        |  |
| Contributor 17                    | 4-Apr-17          | 163.0 | 150.0 | n/a   | n/a   | n/a   | n/a          |  |
| Contributor 18                    | 29-Mar-17         | 219.0 | 133.1 | 136.3 | 139.0 | n/a   | n/a          |  |
| Contributor 19                    | 27-Mar-17         | 195.0 | 148.0 | n/a   | n/a   | n/a   | 115.0        |  |
| Contributor 21                    | 20-Feb-17         | 140.1 | 173.2 | n/a   | n/a   | n/a   | n/a          |  |
| Low                               |                   | 140.1 | 99.0  | 90.0  | 98.0  | 105.0 | 90.0         |  |
| High                              |                   | 229.0 | 173.2 | 136.3 | 139.0 | 140.0 | 121.5        |  |
| Average                           |                   | 194.3 | 131.5 | 115.4 | 119.0 | 120.5 | 111.7        |  |
| Median                            |                   | 191.3 | 130.0 | 120.0 | 119.0 | 118.5 | 114.5        |  |
| Previous bulletin (Dec 16/Jan 17) |                   |       |       |       |       |       |              |  |
| Average                           |                   | 192.1 | 125.3 | 112.0 | 119.9 | 121.8 | 110.3        |  |
| Median                            |                   | 200.0 | 125.0 | 112.5 | 119.5 | 126.0 | 109.8        |  |

### Low and ultra-low volatile PCI coal price forecasts

The low and ultra-low volatile PCI coal price forecasts are summarised below:



#### Low and ultra-low volatile PCI coal (USD/t Nominal)

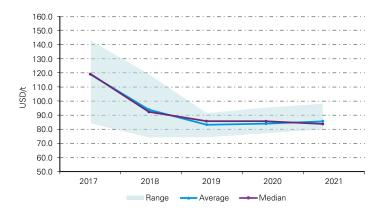
| Year ended<br>31 December         | Reporting date | 2017  | 2018  | 2019  | 2020  | 2021 | LT<br>(2017) |  |
|-----------------------------------|----------------|-------|-------|-------|-------|------|--------------|--|
| Contributor 2                     | 13-Apr-17      | 105.0 | 99.2  | 88.0  | 85.2  | 85.2 | n/a          |  |
| Contributor 4                     | 13-Apr-17      | 128.0 | 94.0  | 83.0  | 87.0  | 88.0 | 78.4         |  |
| Contributor 6                     | 12-Apr-17      | 145.0 | 105.0 | 100.0 | 92.0  | n/a  | 100.0        |  |
| Contributor 8                     | 11-Apr-17      | 134.0 | 95.0  | 82.0  | 90.0  | 90.0 | 81.8         |  |
| Contributor 10                    | 10-Apr-17      | 154.0 | 125.0 | 95.0  | 95.0  | n/a  | 95.0         |  |
| Contributor 14                    | 7-Apr-17       | 170.6 | 112.9 | 98.3  | 100.3 | n/a  | n/a          |  |
| Contributor 15                    | 7-Apr-17       | 119.0 | 77.0  | 77.0  | 79.0  | 83.0 | 86.0         |  |
| Contributor 21                    | 20-Feb-17      | 97.4  | 117.4 | n/a   | n/a   | n/a  | n/a          |  |
| Low                               |                | 97.4  | 77.0  | 77.0  | 79.0  | 83.0 | 78.4         |  |
| High                              |                | 170.6 | 125.0 | 100.0 | 100.3 | 90.0 | 100.0        |  |
| Average                           |                | 131.6 | 103.2 | 89.1  | 89.8  | 86.5 | 88.2         |  |
| Median                            |                | 131.0 | 102.1 | 88.0  | 90.0  | 86.6 | 86.0         |  |
| Previous bulletin (Dec 16/Jan 17) |                |       |       |       |       |      |              |  |
| Average                           |                | 135.5 | 99.6  | 87.3  | 89.3  | 87.5 | 87.0         |  |
| Median                            |                | 125.0 | 94.0  | 88.7  | 91.0  | 87.5 | 86.0         |  |

Source: Thomson Research, the Contributors, KPMG Analysis n/a: forecast not available

Source: Thomson Research, the Contributors, KPMG Analysis n/a: forecast not available

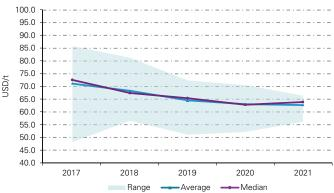
#### Semi-soft coking coal price forecasts

The semi-soft coking coal price forecasts are summarised below:



#### Newcastle benchmark thermal coal price forecasts

The Newcastle benchmark thermal coal price forecasts are summarised below:



#### Semi-soft coking coal (USD/t Nominal)

| Year ended<br>31 December         | Reporting date | 2017  | 2018  | 2019 | 2020 | 2021 | LT<br>(2017) |
|-----------------------------------|----------------|-------|-------|------|------|------|--------------|
| Contributor 2                     | 13-Apr-17      | 108.0 | 102.3 | 89.6 | 85.2 | 85.2 | n/a          |
| Contributor 4                     | 13-Apr-17      | 116.0 | 81.0  | 74.0 | 76.0 | 79.0 | 69.6         |
| Contributor 5                     | 13-Apr-17      | 139.0 | 78.5  | n/a  | n/a  | n/a  | n/a          |
| Contributor 6                     | 12-Apr-17      | 135.0 | 95.0  | 90.0 | 86.0 | n/a  | 90.0         |
| Contributor 8                     | 11-Apr-17      | 124.0 | 87.0  | 73.0 | 79.0 | 79.0 | 71.0         |
| Contributor 9                     | 10-Apr-17      | 124.0 | 89.0  | 91.0 | 95.0 | 98.0 | 81.0         |
| Contributor 10                    | 10-Apr-17      | 145.0 | 115.0 | 85.0 | 85.0 | n/a  | 85.0         |
| Contributor 15                    | 7-Apr-17       | 114.0 | 73.0  | 74.0 | 76.0 | 83.0 | 86.0         |
| Contributor 17                    | 4-Apr-17       | 108.0 | 120.0 | n/a  | n/a  | n/a  | n/a          |
| Contributor 21                    | 20-Feb-17      | 83.3  | 95.2  | n/a  | n/a  | n/a  | n/a          |
| Low                               |                | 83.3  | 73.0  | 73.0 | 76.0 | 79.0 | 69.6         |
| High                              |                | 145.0 | 120.0 | 91.0 | 95.0 | 98.0 | 90.0         |
| Average                           |                | 119.6 | 93.6  | 82.4 | 83.2 | 84.8 | 80.4         |
| Median                            |                | 120.0 | 92.0  | 85.0 | 85.0 | 83.0 | 83.0         |
| Previous bulletin (Dec 16/Jan 17) |                |       |       |      |      |      |              |
| Average                           |                | 128.6 | 96.0  | 79.3 | 81.3 | 85.0 | 81.0         |
| Median                            |                | 119.0 | 94.0  | 79.0 | 80.5 | 83.0 | 81.0         |

Source: Thomson Research, the Contributors, KPMG Analysis n/a: forecast not available

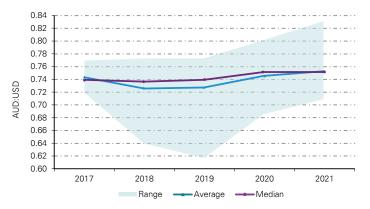
#### Newcastle thermal coal (USD/t Nominal)

| Year ended 31<br>December         | Reporting date | 2017 | 2018 | 2019 | 2020 | 2021 | LT<br>(2017) |
|-----------------------------------|----------------|------|------|------|------|------|--------------|
| Contributor 1                     | 20-Apr-17      | 72.0 | 63.0 | 60.0 | 60.0 | n/a  | n/a          |
| Contributor 2                     | 13-Apr-17      | 78.0 | 75.9 | 71.8 | 69.1 | 66.0 | n/a          |
| Contributor 3                     | 13-Apr-17      | 69.0 | 60.0 | 65.0 | n/a  | n/a  | 67.0         |
| Contributor 4                     | 13-Apr-17      | 73.0 | 65.0 | 61.0 | 62.0 | 62.0 | 54.6         |
| Contributor 5                     | 13-Apr-17      | 48.2 | 62.4 | n/a  | n/a  | n/a  | n/a          |
| Contributor 6                     | 12-Apr-17      | 78.0 | 68.0 | 65.0 | 63.0 | n/a  | 65.0         |
| Contributor 7                     | 11-Apr-17      | 64.0 | 60.0 | 60.0 | n/a  | n/a  | n/a          |
| Contributor 8                     | 11-Apr-17      | 77.0 | 73.0 | 70.0 | 67.0 | 65.0 | 57.5         |
| Contributor 9                     | 10-Apr-17      | 75.0 | 67.0 | 63.0 | 60.0 | 60.0 | 48.0         |
| Contributor 10                    | 10-Apr-17      | 78.8 | 75.0 | 70.0 | 70.0 | n/a  | 65.0         |
| Contributor 11                    | 10-Apr-17      | 70.0 | 70.0 | 66.0 | n/a  | n/a  | 60.8         |
| Contributor 12                    | 10-Apr-17      | 85.0 | 80.0 | 70.0 | n/a  | n/a  | 65.0         |
| Contributor 13                    | 10-Apr-17      | 69.0 | 72.0 | 67.0 | n/a  | n/a  | n/a          |
| Contributor 14                    | 7-Apr-17       | 55.0 | 56.3 | 57.7 | 58.8 | n/a  | n/a          |
| Contributor 15                    | 7-Apr-17       | 74.0 | 61.0 | 51.0 | 52.0 | 56.0 | 60.0         |
| Contributor 16                    | 6-Apr-17       | 74.1 | 61.4 | n/a  | n/a  | n/a  | n/a          |
| Contributor 19                    | 27-Mar-17      | 64.5 | 80.5 | n/a  | n/a  | n/a  | 60.0         |
| Contributor 20                    | 3-Mar-17       | 70.0 | 65.0 | 65.0 | 65.0 | 65.0 | n/a          |
| Contributor 21                    | 20-Feb-17      | 66.2 | 73.4 | n/a  | n/a  | n/a  | n/a          |
| Low                               |                | 48.2 | 56.3 | 51.0 | 52.0 | 56.0 | 48.0         |
| High                              |                | 85.0 | 80.5 | 71.8 | 70.0 | 66.0 | 67.0         |
| Average                           |                | 70.6 | 67.8 | 64.2 | 62.7 | 62.3 | 60.3         |
| Median                            |                | 72.0 | 67.0 | 65.0 | 62.5 | 63.5 | 60.4         |
| Previous bulletin (Dec 16/Jan 17) |                |      |      |      |      |      |              |
| Average                           |                | 71.8 | 66.6 | 63.5 | 63.2 | 58.8 | 59.6         |
| Median                            |                | 71.0 | 65.0 | 60.0 | 62.0 | 60.0 | 60.0         |

Source: Thomson Research, the Contributors, KPMG Analysis n/a: forecast not available

#### Forecast AUD:USD exchange rates

Forecast AUD:USD exchange rates are summarised below:



#### AUD:USD exchange rate (Nominal)

| Year ended<br>31 December         | Reporting<br>date | 2017 | 2018 | 2019 | 2020 | 2021 | LT<br>(2017) |
|-----------------------------------|-------------------|------|------|------|------|------|--------------|
| Contributor 2                     | 13-Apr-17         | 0.75 | 0.74 | 0.71 | 0.71 | 0.72 | n/a          |
| Contributor 3                     | 13-Apr-17         | 0.74 | 0.69 | 0.73 | n/a  | n/a  | 0.70         |
| Contributor 4                     | 6-Apr-17          | 0.74 | 0.72 | n/a  | n/a  | n/a  | n/a          |
| Contributor 5                     | 3-Apr-17          | 0.74 | 0.70 | n/a  | n/a  | n/a  | n/a          |
| Contributor 6                     | 12-Apr-17         | 0.76 | 0.74 | 0.75 | 0.75 | n/a  | 0.75         |
| Contributor 7                     | 11-Apr-17         | 0.73 | 0.67 | 0.67 | n/a  | n/a  | n/a          |
| Contributor 8                     | 11-Apr-17         | 0.76 | 0.76 | 0.76 | 0.75 | 0.75 | 0.76         |
| Contributor 10                    | 10-Apr-17         | 0.73 | 0.73 | 0.73 | 0.74 | n/a  | 0.75         |
| Contributor 11                    | 10-Apr-17         | 0.75 | 0.75 | 0.76 | n/a  | n/a  | 0.76         |
| Contributor 12                    | 10-Apr-17         | 0.74 | 0.74 | 0.74 | n/a  | n/a  | 0.74         |
| Contributor 13                    | 10-Apr-17         | 0.72 | 0.70 | 0.70 | n/a  | n/a  | n/a          |
| Contributor 14                    | 7-Apr-17          | 0.74 | 0.77 | 0.77 | 0.77 | n/a  | n/a          |
| Contributor 15                    | 7-Apr-17          | 0.74 | 0.71 | 0.76 | 0.80 | 0.83 | 0.83         |
| Contributor 16                    | 6-Apr-17          | 0.75 | 0.64 | 0.62 | 0.69 | 0.71 | n/a          |
| Contributor 18                    | 5-Apr-17          | 0.77 | 0.77 | 0.76 | 0.76 | 0.76 | 0.76         |
| Contributor 19                    | 27-Mar-17         | 0.74 | 0.77 | n/a  | n/a  | n/a  | n/a          |
| Contributor 21                    | 20-Feb-17         | 0.74 | 0.75 | n/a  | n/a  | n/a  | n/a          |
| Low                               |                   | 0.72 | 0.64 | 0.62 | 0.69 | 0.71 | 0.70         |
| High                              |                   | 0.77 | 0.77 | 0.77 | 0.80 | 0.83 | 0.83         |
| Average                           |                   | 0.74 | 0.73 | 0.73 | 0.75 | 0.75 | 0.76         |
| Median                            |                   | 0.74 | 0.74 | 0.74 | 0.75 | 0.75 | 0.75         |
| Previous bulletin (Dec 16/Jan 17) |                   |      |      |      |      |      |              |
| Average                           |                   | 0.73 | 0.71 | 0.73 | 0.74 | 0.75 | 0.76         |
| Median                            |                   | 0.74 | 0.72 | 0.74 | 0.75 | 0.74 | 0.75         |

Source: Thomson Research, the Contributors, KPMG Analysis n/a: forecast not available

#### kpmg.com.au

#### **Contact us**

If you require any further information in relation to this bulletin, please contact:

#### **Bill Allen**

Partner Valuation Services, Deal Advisory T: + 61 7 3233 3174 E: billallen@kpmg.com.au

The information contained in this document is of a general nature and is not intended to address the objectives, financial situation or needs of any particular individual or entity. It is provided for information purposes only and does not constitute, nor should it be regarded in any manner whatsoever, as advice and is not intended to influence a person in making a decision, including, if applicable, in relation to any financial product or an interest in a financial product. Although we endeavour to provide accurate and timely information, there can be no guarantee that such information is accurate as of the date it is received or that it will continue to be accurate in the future. No one should act on such information without appropriate professional advice after a thorough examination of the particular situation.

To the extent permissible by law, KPMG and its associated entities shall not be liable for any errors, omissions, defects or misrepresentations in the information or for any loss or damage suffered by persons who use or rely on such information (including for reasons of negligence, negligent misstatement or otherwise).

© 2017 KPMG, an Australian partnership and a member firm of the KPMG network of independent member firms affiliated with KPMG International Cooperative ("KPMG International"), a Swiss entity. All rights reserved.

The KPMG name and logo and are registered trademarks or trademarks of KPMG International.

Liability limited by a scheme approved under Professional Standards Legislation. May 2017. QLDN15422LOBS.